

# Annual Quality Assurance Report (AQAR) 2013-14

School of Communication, Manipal



Submitted to

Manipal Academy of Higher Education Manipal 576104, Karnataka

# Vision

To create media professionals who can function efficiently in an increasingly hostile and diverse political and cultural atmosphere.

To ensure that the future media professional is multi skilled in all aspects of communication.

To provide a unique learning atmosphere that fosters critical thinking, diminishes barriers of hierarchy and encourage creativity and entrepreneurship.

# Mission

The institute is committed to excellence in the field of media education. The students are trained in all aspects of media, with high emphasis on gaining a well-rounded understanding of the ethical, cultural and political atmosphere of our country in particular and the world in general. Its primary objective is to ensure that the future of media is in safe hands.

## The Annual Quality Assurance Report (AQAR) of the IQAC

All NAAC accredited institutions will submit an annual self-reviewed progress report to NAAC, through its IQAC. The report is to detail the tangible results achieved in key areas, specifically identified by the institutional IQAC at the beginning of the academic year. The AQAR will detail the results of the perspective plan worked out by the IQAC. (*Note: The AQAR period would be the Academic Year. For example, July 1, 2012 to June 30, 2013*)

	Part – A		
AQAR for the year (for example 2	2013-1	<b>14</b> ) 2013-14	
I. Details of the Institution	n		
1.1 Name of the Institution	SCH	OOL OF COMMUNICATION	
1.2 Address Line 1	OLD TILE FACTORY ROAD		
Address Line 2	PRESS CORNER		
City/Town	MANIPAL, UDUPI		
State	KARNATAKA		
Pin Code	576104		
Institution e-mail address	Office.mic@manipal.edu		
Contact Nos.	0820 2571901,902,903,904		
Name of the Head of the Institutio	n:	Mr. Varadesh Hiregange	

Tel. No. with STD Code:	0820 2571901
Mobile:	9902710092
Name of the IQAC Co-ordinator:	Mr.Sunil Bhadri
Mobile:	09481283346
IQAC e-mail address:	NIL
1.5 Website address:	www.manipal.edu/soc

Web-link of the AQAR:

http://www.manipal.edu/IQAC-SOC

For ex. http://www.ladykeanecollege.edu.in/AQAR2012-13.doc

1.6 Accreditation Details

Sl. No.	Cycle	Grade	CGPA	Year of	Validity
51. INO.	Cycle	Grade		Accreditation	Period
1	1 <sup>st</sup> Cycle	B+		2002	5 yrs
2	2 <sup>nd</sup> Cycle				
3	3 <sup>rd</sup> Cycle				
4	4 <sup>th</sup> Cycle				

1.7 Date of Establishment of IQAC :

DD/MM/YYYY

09/08/2013

1.8 Details of the previous year's AQAR submitted to NAAC after the latest Assessment and Accreditation by NAAC ((for example AQAR 2010-11submitted to NAAC on 12-10-2011)

i.	AQAR	NIL
ii.	AQAR	NIL
iii.	AQAR	NIL

Revised Guidelines of IQAC and submission of AQAR

iv. AQAR NIL

1.9 Institutional Status	
University	State Central Deemed Private X
Affiliated College	Yes No X
Constituent College	Yes No X
Autonomous college of UGC	Yes No X
Regulatory Agency approved Inst	itution Yes No X
(eg. AICTE, BCI, MCI, PCI, NCI	)
Type of Institution Co-educati	on X Men Women
Urban	X Rural Tribal
Financial Status Grant-in-	-aid UGC 2(f) UGC 12B
Grant-in-ai	d + Self Financing Totally Self-financing X
1.10 Type of Faculty/Programme	
Arts X Science	Commerce Law PEI (Phys Edu)
TEI (Edu) Engineerin	g Health Science Management
Others (Specify)	
1.11 Name of the Affiliating Univers	sity (for the Colleges) Manipal Academy of Higher Education (MAHE)
1.12 Special status conferred by Cen	tral/ State Government UGC/CSIR/DST/DBT/ICMR etc

Autonomy by State/Central Govt. / University

NA

University with Potential for Excellence	NA	UGC-CPE	NA
DST Star Scheme	NA	UGC-CE	NA
UGC-Special Assistance Programme	NA	DST-FIST	NA
UGC-Innovative PG programmes	NA	Any other (Specify)	
UGC-COP Programmes	NA		

# 2. IQAC Composition and Activities

	5
2.1 No. of Teachers	
2.2 No. of Administrative/Technical staff	1
2.3 No. of students	1
2.4 No. of Management representatives	2
2.5 No. of Alumni	NIL
2. 6 No. of any other stakeholder and	1
community representatives	
2.7 No. of Employers/ Industrialists	NIL
2.8 No. of other External Experts	NIL
2.9 Total No. of members	10
2.10 No. of IQAC meetings held	ONE

2.11 No. of meetings with various stakeholders: No. NIL Faculty
Non-Teaching Staff Students Alumni Others
2.12 Has IQAC received any funding from UGC during the year? Yes No X
If yes, mention the amount   NL     2.13 Seminars and Conferences (only quality related)
(i) No. of Seminars/Conferences/ Workshops/Symposia organized by the IQAC
Total Nos.     NIL     International     National     State     Institution Level
(ii) Themes NA
2.14 Significant Activities and contributions made by IQAC
Internal Audits

2.15 Plan of Action by IQAC/Outcome

The plan of action chalked out by the IQAC in the beginning of the year towards quality enhancement and the outcome achieved by the end of the year \*

Plan of Action	Achievements
Departmental documentation	Academic Progression
Academic progression	Continuous evaluation of records
Adherence to academic Plan	
To conduct national conference	

\* Attach the Academic Calendar of the year as Annexure.

2.15 Whether the AQAR was placed in statutory b	oody Yes	X No	0
Management X Syndicate	Any oth	her body	
Provide the details of the action taken		-	



# Criterion – I

# I. Curricular Aspects

Level of the Programme	Number of existing Programmes	Number of programmes added during the year	Number of self-financing programmes	Number of value added / Career Oriented programmes
PhD	1	1	1	
PG	2	-	2	
UG	1		1	
PG Diploma	1	-	1	
Advanced Diploma	Nil	-		
Diploma	Nil	-		
Certificate	1	-		
Others	nil	-		
Total	6	-	5	
Interdisciplinary	NIL			
Innovative	NIL			

1.1 Details about Academic Programmes

1.2 (i) Flexibility of the Curriculum: CBCS/Core/Elective option / Open options: <u>Elective Option</u> (ii) Pattern of programmes:

Pattern	Number of programmes
Semester	4
Trimester	Nil
Annual	Nil

1.3 Feedback from stakeholders* (On all aspects)	Alumni	Х	Parents	Employers	Х	Students	х	
Mode of feedback :	Online	x	Manual	Co-operating	g scho	ools (for Pl	EI)	

#### \*Please provide an analysis of the feedback in the Annexure

1.4 Whether there is any revision/update of regulation or syllabi, if yes, mention their salient aspects.

1.5 Any new Department/Centre introduced during the year. If yes, give details.

No

# Criterion – II

# 2. Teaching, Learning and Evaluation

2.1 Total No. of permanent faculty

Total	Asst. Professors	Associate Professors	Professors	Others
16	15	1		Nil

2.2 No. of permanent faculty with Ph.D.

2.3 No. of Faculty Positions
Recruited (R) and Vacant (V)
during the year

Asst.		Associa	ite	Profes	sors	Others	5	Total	
Profes	ssors	Profess	ors						
R	V	R	V	R	V	R	V	R	V
Nil	Nil	Nil	Nil	Nil	Nil	Nil	Nil	Nil	Nil

20

2.4 No. of Guest and Visiting faculty and Temporary faculty

4	-
---	---

2.5 Faculty participation in conferences and symposia:

No. of Faculty	International level	National level	State level
Attended	8	4	Nil
Presented papers	8	4	Nil
Resource Persons	Nil	Nil	Nil

1

2.6 Innovative processes adopted by the institution in Teaching and Learning:

Student practice Newspaper, Documentary production (video & audio), Organising & managing events, Class presentations, Class seminars

2.7 Total No. of actual teaching days during this academic year

208

2.8 Examination/ Evaluation Reforms initiated by the Institution (for example: Open Book Examination, Bar Coding, Double Valuation, Photocopy, Online Multiple Choice Questions)

Double evaluation

 2.9 No. of faculty members involved in curriculum restructuring/revision/syllabus development
 9

as member of Board of Study/Faculty/Curriculum Development workshop

2.10 Average percentage of attendance of students

79%	

2.11 Course/Programme wise distribution of pass percentage :

Title of the ProgrammeTotal no. o students		Division					
Trogramme	appeared	Distinction %	I %	II %	III %	Pass %	
BAJC	86					66.27	
MACOM	47					46	
PGDCC	3					67	
MA FA	5					80	

2.12 How does IQAC Contribute/Monitor/Evaluate the Teaching & Learning processes: Lesson Plan, Faculty Meetings, Internal & External Audit

2.13 Initiatives undertaken towards faculty development

Faculty / Staff Development Programmes	Number of faculty benefitted
Refresher courses	Nil
UGC – Faculty Improvement Programme	Nil
HRD programmes	Nil
Orientation programmes	Nil
Faculty exchange programme	2
Staff training conducted by the university	1
Staff training conducted by other institutions	Nil
Summer / Winter schools, Workshops, etc.	Nil
Others	Nil

2.14 Details of Administrative and Technical staff

Category	Number of Permanent Employees	Number of Vacant Positions	Number of permanent positions filled during the Year	Number of positions filled temporarily
Administrative Staff	14	-	-	-
Technical Staff	6	-	-	-

# **Criterion – III**

# 3. Research, Consultancy and Extension

3.1 Initiatives of the IQAC in Sensitizing/Promoting Research Climate in the institution

Conference Participation, Paper Publication & Documentary Production

## 3.2 Details regarding major projects

	Completed	Ongoing	Sanctioned	Submitted
Number	Nil	1	1	Nil
Outlay in Rs. Lakhs	Nil	3.49L	6,99,075	Nil

#### 3.3 Details regarding minor projects

	Completed	Ongoing	Sanctioned	Submitted
Number	Nil	1	1	Nil
Outlay in Rs. Lakhs	Nil	Nil	Nil	Nil

#### 3.4 Details on research publications

	International	National	Others
Peer Review Journals	-	2	-
Non-Peer Review Journals	-	-	-
e-Journals	-	-	-
Conference proceedings	-	-	1

#### 3.5 Details on Impact factor of publications:

 Range
 Average
 h-index
 Nos. in SCOPUS
 2

3.6 Research funds sanctioned and received from various funding agencies, industry and other organisations

Nature of the Project	Duration	Name of the	Total grant	Received
	Year	funding Agency	sanctioned	
Major projects	2	ICMR		3.49L
Minor Projects	Nil	Nil	Nil	Nil
Interdisciplinary Projects	Nil	Nil	Nil	Nil
Industry sponsored				
Projects sponsored by the		Manipal	*2,00,000	
Projects sponsored by the University/ College	3	University and	(estimated)	
University/ College		Syndicate Bank	*10,000	

		Sports Department	(estimated)	
Students research projects (other than compulsory by the University)	Nil	Nil	Nil	Nil
Any other(Specify)	3	Philips BoP Mobile Snjeevini E-Fitness	10,000 10,000 10,000	10,000 10,000 10,000
Total			2,40,000	30,000

3.7 No. of books published	di)W	ith ISBN N	No.	Nil	hapters in I	Edited Bo	ooks 2	
3.8 No. of University Dep	,	ithout ISB						
	UGC- DPE	SAP Nil	]	CAS		ST-FIST 3T Scher		Jil Jil
3.9 For colleges	Auton INSPI		]	CPE Nil CE Nil		3T Star S ny Other	(creasify)	lil
3.10 Revenue generated th	nrough o	consultancy	I	Rs 3,60,000				
3.11 No. of conferences		Level		International	National	State	University	College
· · · · · · · ·		Number		Nil	Nil	Nil	Nil	Nil
organized by the Instit	ution	Sponsorin agencies	ng					
3.12 No. of faculty served	as expe	erts, chairp	ersons	s or resource r	ersons	4		
3.13 No. of collaborations	-	Intern			tional N		Any other	Nil
3.14 No. of linkages create	ed durir	ng this year		Nil			L	
3.15 Total budget for resea	arch for	current ye	ar in l	akhs :				
From Funding agency	3.49	L F	rom N	lanagement of	f University	/College	8.5L	
Total	11.01							

Revised Guidelines of IQAC and submission of AQAR

11.9L

3.16 No. of patents received this year

Type of Patent		Number
National	Applied	Nil
Inational	Granted	
International	Applied	Nil
International	Granted	
Commercialised	Applied	Nil
	Granted	

3.17 No. of research awards/ recognitions received by faculty and research fellows Of the institute in the year

Total	International	National	State	University	Dist	College
Nil						

3.18 No. of faculty from the Institution who are Ph. D. Guides and students registered under them 5				
3.19 No. of Ph.D. awarded by faculty from the Ins	titution	Nil		
3.20 No. of Research scholars receiving the Fellow	vships (Newly enrol	lled + e	xisting ones)	
JRF Nil SRF Nil	Project Fellows 1	L	Any other	Nil
3.21 No. of students Participated in NSS events:	Nil			
	University level		State level	
	National level		International level	
3.22 No. of students participated in NCC events:				
	University level	1	State level	1
	National level	1	International level	
3.23 No. of Awards won in NSS: Nil				
	University level		State level	
	National level		International level	

3.24 No. of Awards won in NCC: Nil

		Un	iversity level		State level	
		Na	tional level		International level	
3.25 No. of Extension activi	ties organiz	zed				
University forum	1	College forum	n Nil			
NCC		NSS	Nil	Any	other VSO	

3.26 Major Activities during the year in the sphere of extension activities and Institutional Social Responsibility

- Namma Angadi ٠
- Blood Drive •

# Criterion – IV 4. Infrastructure and Learning Resources

4.1 Details of increase in infrastructure facilities:

Facilities	Existing	Newly created	Source of	Total
			Fund	
Campus area	05 Acres	-	MAHE	5 Acres
Class rooms	12	-	MAHE	12
Laboratories	05	-	MAHE	05
Seminar Halls	01	-	MAHE	01
No. of important equipments purchased $(\geq 1-0 \text{ lakh})$ during the current year.	-	59	MAHE	-
Value of the equipment purchased during the year (Rs. in Lakhs)		31.39	MAHE	
Others				

## 4.2 Computerization of administration and library

18 computers in total

There is separate section for internet browsing for students

4.3 Library services:

	Existing		Newly	added	Total	
	No.	Value	No.	Value	No.	Value
Text Books	10444	20lacs	397	2.5	10841	22.51acs
Reference Books	250	-	10	10,000	260	-
e-Books	20	-	5	-	25	-
Journals	55(journa	2.75	0	-	55	2.751acs
	ls + other	lakhs				
	periodica					
	ls)					
e-Journals	4	-	02	-	6	-
Digital Database	2	2.5	0	-	2	-

CD & Video	569	5lakhs	39	15,000	608	5,15,000
Others (specify)	13(News	50,000	0		13	50,000
	papers)					

4.4 Technology up gradation (overall)

	Total Computers	Computer Labs	Internet	Browsing Centres	Computer Centres	Office	Depart- ments	Others
Existing	153	106	All	08	04	07	16	16
Added								
Total	153							

4.5 Computer, Internet access, training to teachers and students and any other programme for technology upgradation (Networking, e-Governance etc.)

Nil			

4.6 Amount spent on maintenance in lakhs :

i) ICT	2.19
ii) Campus Infrastructure and facilities	9.13
iii) Equipments	55.97
iv) Others	29.43
Tatal	[]
Total :	96.72

# Criterion – V 5. Student Support and Progression

5.1 Contribution of IQAC in enhancing awareness about Student Support Services

Providing guidance for dissertation

Providing guidance for projects

5.2 Efforts made by the institution for tracking the progression

Through Alumni Cell

5.3 (a)	Total	Number	of	student	S

(b) No. of students outside the state

(c) No. of international students

1	
-	

No

216

%

56

PG

268

98

Ph. D.

1

Others

0

UG

272

	No	%	
Men	165	44	Women

Last Year					Т	his Yea	ır				
General	SC	ST	OBC	Physically Challenged	Total	General	SC	ST	OBC	Physically Challenged	Total
381	0	0	0	0	381	381	0	0	0	0	381

Demand ratio

Di

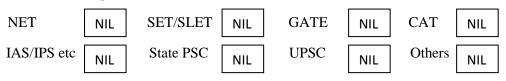
Dropout % 0.787

5.4 Details of student support mechanism for coaching for competitive examinations (If any)

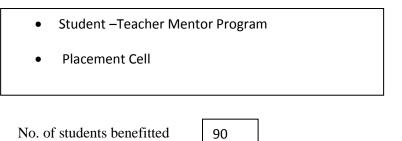
Support mechanism exist within the curriculum

No. of students beneficiaries	All	
-------------------------------	-----	--

5.5 No. of students qualified in these examinations



5.6 Details of student counselling and career guidance



5.7 Details of campus placement

	Off Campus		
Number of Organizations Visited	Number of Students Participated	Number of Students Placed	Number of Students Placed
25	90	90	7

5.8 Details of gender sensitization programmes

Gender Sensitization program conducted regularly by MAHE

#### 5.9 Students Activities

5.9.1 No. of students participated in Sports, Games and other events

State/ University level	1	National level	1	International level	NIL
No. of students participated	1 in cultu	ral events			
State/ University level	25	National level	nil	International level	nil

#### 5.9.2 No. of medals /awards won by students in Sports, Games and other events

Sports : State/ University level	NIL	National level	NIL	International level	NIL
Cultural: State/ University level	Nil	National level	Nil	International level	Nil

#### 5.10 Scholarships and Financial Support

	Number of students	Amount
Financial support from institution	20	2,72,100
Financial support from government	NIL	NIL
Financial support from other sources	NIL	NIL
Number of students who received International/ National recognitions	NIL	NIL

#### 5.11 Student organised / initiatives

Fairs : State/ University level	National level	x	International level		
Exhibition: State/ University level	x National level		International level		
5.12 No. of social initiatives unde	taken by the students	8			
5.13 Major grievances of students (if any) redressed:Nil					

# **Criterion – VI**

Rev

# 6. Governance, Leadership and Management

#### 6.1 State the Vision and Mission of the institution

# Vision To create media professionals who can function efficiently in an increasingly hostile and diverse political and cultural atmosphere. To ensure that the future media professional is multi skilled in all aspects of communication. To provide a unique learning atmosphere that fosters critical thinking, diminishes barriers of hierarchy and encourage creativity and entrepreneurship. Mission The institute is committed to excellence in the field of media education. The students are trained in all aspects of media, with high emphasis on gaining a well-rounded understanding of the ethical, cultural and political atmosphere of our country in particular and the world in general. Its primary objective is to ensure that the future of media is in safe hands

6.2 Does the Institution has a management Information System

Yes.

We are a certified ISO 9000 and ISO 14000 Institution

- 6.3 Quality improvement strategies adopted by the institution for each of the following:
  - 6.3.1 Curriculum Development

Established Curriculum in place

6.3.2 Teaching and Learning

Incorporating ICT methods, group seminars, interactive teaching , participating in field visits, film festivals

6.3.3 Examination and Evaluation

Passing marks in internal assessment made compulsory to appear in external examination. Extra classes for students in need of special attention. Continuation of dual evaluation process

6.3.4 Research and Development

Encouraging interested faculty to participate in national & international conferences by allocating Rs 50,000 per faculty. Providing additional monetary benefits to the scholars who have published their research articles in journals with high impact

6.3.5 Library, ICT and physical infrastructure / instrumentation

Adding new books. Journals and databases

New updated computers added to the computer labs

6.3.6 Human Resource Management

Sending faculty on international exchange program. Facilitate monetary sharing for consultancy & projects


6.3.7 Faculty and Staff recruitment

Adhering to University norms

## 6.3.8 Industry Interaction / Collaboration

Guest lectures and workshops by industry specialists. Students sent on industry internships

#### 6.3.9 Admission of Students



#### 6.4 Welfare schemes for

	Teaching	Medicare			
	Non teaching	Yes			
	Students	Yes			
6.5 Total corpus fund generated	Central Fina Managed by				
6.6 Whether annual financial audit has been done Yes X No					

6.7 Whether Academic and Administrative Audit (AAA) has been done?

Audit Type	External		Internal	
	Yes/No	Agency	Yes/No	Authority
Academic	Yes	TUV Reinland	Yes	Internal Auditors
Administrative	Yes	TUV Reinland	Yes	Internal Auditors

Yes

Yes

6.8 Does the University/ Autonomous College declares results within 30 days?

For UG Programmes

х	No	
---	----	--

For PG Programmes



6.9 What efforts are made by the University/ Autonomous College for Examination Reforms?

2<sup>nd</sup> & 3<sup>rd</sup> Evaluation

6.10 What efforts are made by the University to promote autonomy in the affiliated/constituent colleges?

Free hand in administration, budgeting & academics

6.11 Activities and support from the Alumni Association

Annual Meet

Internships, Placement

6.12 Activities and support from the Parent – Teacher Association

Parent meet during orientation session

Parents as resource person

6.13 Development programmes for support staff

Outbound Training

Gender sensitizing workshop

6.14 Initiatives taken by the institution to make the campus eco-friendly

Reduced Paper consumption

Plastic banned from campus

Supporting 'NEEM's activities

# Criterion – VII

# 7. Innovations and Best Practices

7.1 Innovations introduced during this academic year which have created a positive impact on the functioning of the institution. Give details.

RTI filing Drive initiated.

7.2 Provide the Action Taken Report (ATR) based on the plan of action decided upon at the beginning of the year

NIL

7.3 Give two Best Practices of the institution (please see the format in the NAAC Self-study Manuals)

Mentor system, acknowledging the services of students and faculty members, Recognising talented students, encourage in media related events, continued industry interactions, bringing practicality to the subjects.

#### \*Provide the details in annexure (annexure need to be numbered as i, ii,iii)

7.4 Contribution to environmental awareness / protection

Publication of articles, street plays, saplings planting campaign, giving away of saplings

7.5 Whether environmental audit was conducted?

Yes	/es	No	
-----	-----	----	--

7.6 Any other relevant information the institution wishes to add. (for example SWOT Analysis)

Faculty members are actively involved in BOS and BOE of state owned as well as private universities.

Faculty members contribute regularly to newspaper organisations.

#### 8. Plans of institution for next year

Restructure the curriculum of UG program

Conduct a national conference

More Foreign university affiliations

Name \_\_\_\_\_

Name \_\_\_\_\_

Signature of the Coordinator, IQAC

Signature of the Chairperson, IQAC

Revised Guidelines of IQAC and submission of AQAR

