

Annual Quality Assurance Report (AQAR) 2013 - 14

School of Management



Submitted to

Manipal Academy of Higher Education Manipal 576104, Karnataka

Vision

To be a pre-eminent B-School recognized for knowledge creation, dissemination and application.

Mission

Achieving excellence through fostering a caring and inquisitive learning community, promoting quality research, and offering management consultations.

Values

- Integrity
- Transparency
- Quality
- Teamwork
- Execution with passion
- Humane touch
- Professionalism

Annual Quality Assurance Report (AQAR)

in Accredited Institutions

(Revised in October 2014)



राष्ट्रीय मूल्यांकन एवं प्रत्यायन परिषद्

विश्वविद्यालय अनुदान आयोग का स्वायत्त संस्थान

NATIONAL ASSESSMENT AND ACCREDITATION COUNCIL

An Autonomous Institution of the University Grants Commission P. O. Box. No. 1075, Opp: NLSIU, Nagarbhavi, Bangalore - 560 072 India

The Annual Quality Assurance Report (AQAR) of the IQAC

All NAAC accredited institutions will submit an annual self-reviewed progress report to NAAC, through its IQAC. The report is to detail the tangible results achieved in key areas, specifically identified by the institutional IQAC at the beginning of the academic year. The AQAR will detail the results of the perspective plan worked out by the IQAC. (*Note: The AQAR period would be the Academic Year. For example, July 1, 2012 to June 30, 2013*)

School of Management

Near 9th Block

MIT Campus

KARNATAKA

576104

MANIPAL, UDUPI

AQAR for	the year	(for	example	2013-14)
----------	----------	------	---------	----------

2013-14

I. Details of the Institution

1.1 Name of the Institution

1.2 Address Line 1

Address Line 2

City/Town

State

Pin Code

office.mim@manipal.edu

Institution e-mail address

Contact Nos.

0820-2571924

Name of the Head of the Institution:

Dr. Raveendranath Nayak

Tel. No. with STD Code:

0820-2925311

Mobile:	9164623286
Name of the IQAC Co-ordinator:	Raveendra Rao K
Mobile:	9845199836
IQAC e-mail address:	iqac.som@manipal.edu
1.5 Website address:	www.manipal.edu/som
Web-link of the AQAR:	http://manipal.edu/som/about-som/internal-

For ex. http://www.ladykeanecollege.edu.in/AQAR2012-13.doc

1.6 Accreditation Details

Sl. No.	Cuele	Grade	CGPA	Year of	Validity
51. INO.	Cycle	Grade	COPA	Accreditation	Period
1	1 st Cycle	B+		2002	5 yrs
2	2 nd Cycle				
3	3 rd Cycle				
4	4 th Cycle				

1.7 Date of Establishment of IQAC : DD/MM/YYYY

1.8 Details of the previous year's AQAR submitted to NAAC after the latest Assessment and Accreditation by NAAC ((for example AQAR 2010-11submitted to NAAC on 12-10-2011)

i.	AQAR	(DD/MM/YYY)4
ii.	AQAR	(DD/MM/YYYY)

iii. AQAR______(DD/MM/YYYY)

iv. AQAR______(DD/MM/YYYY)

1.9 Institutional Status				
University	State	Central	Deemed	Private
Affiliated College	Yes] No 🖌		
Constituent College	Yes 🗸	No		
Autonomous college of UGC	Yes] No 🗸]	
Regulatory Agency approved Inst	titution	Yes 🗸] No	
(eg. AICTE, BCI, MCI, PCI, NCI)			
Type of Institution Co-educati	on 🗸	Men	Women	
Urban		Rural] Tribal	
Financial Status Grant-in-	-aid	UGC 2(f)	UGC 12B	\checkmark
Grant-in-ai	d + Self Fina	ancing	Totally Self-finat	ncing
1.10 Type of Faculty/Programme				
Arts Science	Comme	rce Lav	W PEI ((Phys Edu)
TEI (Edu) Engineerin	g He	ealth Science	Manag	ement 🗸
Others (Specify)				
1.11 Name of the Affiliating Univers	sity (for the C	olleges)	Manipal Academ Education	y of Higher
1.12 Special status conferred by Cen	tral/ State Go	overnment U	JGC/CSIR/DST/I	DBT/ICMR etc
Autonomy by State/Central Gov	rt. / Universit	y		
University with Potential for Ex	cellence] UGC-CPI	-

Revised Guidelines of IQAC and submission of AQAR

DST Star Scheme	UGC-CE
UGC-Special Assistance Programme	DST-FIST
UGC-Innovative PG programmes	Any other (<i>Specify</i>)
UGC-COP Programmes	
2. IQAC Composition and Activit	ies
2.1 No. of Teachers	5
2.2 No. of Administrative/Technical staff	1
2.3 No. of students	6
2.4 No. of Management representatives	1
2.5 No. of Alumni	1
2. 6 No. of any other stakeholder and community representatives	NIL
2.7 No. of Employers/ Industrialists	NIL
2.8 No. of other External Experts	NIL
2.9 Total No. of members	14
2.10 No. of IQAC meetings held	02
2.11 No. of meetings with various stakeholders:	No. 01 Faculty 02
Non-Teaching Staff Students 02	Alumni 01 Others NIL
2.12 Has IQAC received any funding from UGC d If yes, mention the amount	uring the year? Yes No 🗸

2.13 Seminars and Conferences (only quality related)

(i) No. of Seminars/Conferences/ Workshops/Symposia organized by the IQAC

	Total Nos.	0	International	0	National	0	State	0	Institution Level	0
(ii) Themes	NA								
2.14 Si	gnificant Acti	vities a	and contribution	s mad	e by IQAC					
	2 internal q	uality a	audits and revie	w mee	etings.					

2.15 Plan of Action by IQAC/Outcome

The plan of action chalked out by the IQAC in the beginning of the year towards quality enhancement and the outcome achieved by the end of the year *

Plan of Action	Achievements
Syllabus revision to incorporate industry feedback	Changed the syllabus and approved by Board of studies.
Alumni meet for getting student feedback on program	Conducted alumni meet

* Attach the Academic Calendar of the year as Annexure.

2.15 Whether the AQAR was placed in statutory body Yes	No 🖌
Management Syndicate Any other boo	dy
Provide the details of the action taken	
AQAR is submitted to the quality department of Universi	ty.

Criterion – I

I. Curricular Aspects

Level of the Programme	Number of existing Programmes	Number of programmes added during the year	Number of self-financing programmes	Number of value added / Career Oriented programmes
PhD	1	NIL	NIL	NIL
PG	1	NIL	NIL	NIL
UG	NIL + 02	NIL	NIL	NIL
PG Diploma	NIL	NIL	NIL	NIL
Advanced Diploma	NIL	NIL	NIL	NIL
Diploma	NIL	NIL	NIL	NIL
Certificate	NIL	NIL	NIL	NIL
Others	NIL	NIL	NIL	NIL
Total	3	NIL	NIL	NIL
Interdisciplinary	NIL	NIL	NIL	NIL
Innovative	NIL	NIL	NIL	NIL

1.1 Details about Academic Programmes

1.2 (i) Flexibility of the Curriculum: CBCS/Core/Elective option / Open options (ii) Pattern of programmes:

	Pattern	Number of programmes	
	Semester	DOC - Semester	
	Trimester	Nil	
	Annual	Nil	
		<u> </u>	
1.3 Feedback from stakeholders* (On all aspects)	Alumni 🖌 Pare	ents 🖌 Employers 🖌 Students	\checkmark
Mode of feedback :	Online 🖌 Manu	Lal Co-operating schools (for PE	EI)

*Please provide an analysis of the feedback in the Annexure

Revised Guidelines of IQAC and submission of AQAR

1.4 Whether there is any revision/update of regulation or syllabi, if yes, mention their salient aspects.

All courses revised based on feedback from alumni and employers.

1.5 Any new Department/Centre introduced during the year. If yes, give details.

Center for Entrepreneur Development & Dr. TMA Pai Chair for social entrepreneurship

Criterion – II

2. Teaching, Learning and Evaluation

2.1 Total No. of	Total	Asst. Professors	Associate Professors	Professors	Others
permanent faculty	19 +15	10 + 14	7	02 +01	NIL

Associate

07 + 01

2.2 No. of permanent faculty with Ph.D.

2.3 No. of Faculty Positions Recruited (R) and Vacant (V) during the year

(V)	Professors		Professors							
	R	V	R	V	R	V	R	V	R	V
	10	NIL	7	NIL	2	NIL	NIL	NIL	NIL	NIL

Professors

2.4 No. of Guest and Visiting faculty and Temporary faculty NIL 06

Asst.

NIL

Others

Total

2.5 Faculty participation in conferences and symposia:

No. of Faculty	International level	National level	State level
Attended	NIL	NIL	NIL
Presented papers	08	NIL + 01	NIL
Resource Persons	01	02	NIL

2.6 Innovative processes adopted by the institution in Teaching and Learning:

Learning through dramatization; Case Study presentations: Frequent study tour. India and Abroad

2.7 Total No. of actual teaching days during this academic year

2.8 Examination/ Evaluation Reforms initiated by the Institution (for example: Open Book Examination, Bar Coding, Double Valuation, Photocopy, Online Multiple Choice Questions)

190+ 202

ONLINE + Double Valuation

 2.9 No. of faculty members involved in curriculum restructuring/revision/syllabus development as member of Board of Study/Faculty/Curriculum Development workshop
 10 + 04
 18
 18

2.10 Average percentage of attendance of students

95% + 75%

2.11 Course/Programme wise Distribution of pass percentage:

Title of the Programme	Total no. of students		Γ	Division		
1108.000	appeared	Distinction %	I %	II %	III %	Pass %
MBA	120	60%	23%	7	4	6

COMMERCE – Total Students Appeared 84 Pass 66 Above 60% 64 Students

2.12 How does IQAC Contribute/Monitor/Evaluate the Teaching & Learning processes:

Lesson planning and audits.

Online attendance system and audits.

2.13 Initiatives undertaken towards faculty development

Faculty / Staff Development Programmes	Number of faculty benefitted
Refresher courses	Nil
UGC – Faculty Improvement Programme	Nil
HRD programmes	Nil
Orientation programmes	02 + 01
Faculty exchange programme	01
Staff training conducted by the university	06
Staff training conducted by other institutions	03+08
Summer / Winter schools, Workshops, etc.	02
Others	02

2.14 Details of Administrative and Technical staff

Category	Number of Permanent Employees	Number of Vacant Positions	Number of permanent positions filled during the Year	Number of positions filled temporarily
Administrative Staff	08 + 04	nil	nil	nil
Technical Staff	02 + 01	nil	nil	nil

Criterion – III

3. Research, Consultancy and Extension

3.1 Initiatives of the IQAC in Sensitizing/Promoting Research Climate in the institution

Research committee conducts/guides faculty for presentations.

Faculties sent for various research workshops conducted by other institutes

3.2

2 Details regarding major projects

	Completed	Ongoing	Sanctioned	Submitted
Number	Nil	Nil	Nil	Nil
Outlay in Rs. Lakhs	Nil	Nil	Nil	Nil

3.3 Details regarding minor projects

	Completed	Ongoing	Sanctioned	Submitted
Number	1	Nil	Nil	Nil
Outlay in Rs. Lakhs	Rs 61,750	Nil	Nil	Nil

3.4 Details on research publications

	International	National	Others
Peer Review Journals	05 + 18	02 + 02	Nil
Non-Peer Review Journals	Nil	Nil	Nil
e-Journals	Nil	01	Nil
Conference proceedings	05 + 09	02	Nil

NA

3.5 Details on Impact factor of publications:

Range 0.583 Average NA

h-index

Nos. in SCOPUS NIL

3.6 Research funds sanctioned and received from various funding agencies, industry and other organisations

Nature of the Project	Duration Year	Name of the funding Agency	Total grant sanctioned	Received
Major projects				
Minor Projects	2013	DST	40,500	30,083
Interdisciplinary Projects				
Industry sponsored				
Projects sponsored by the University/ College				
Students research projects (other than compulsory by the University)				
Any other(Specify)				
Total				

3.7 No. of books published	i) With ISI	BN No.	Nil	Chapters in 1	Edited Bo	ooks NIL +	01
i 3.8 No. of University Departr	i) Without nents recei					Nil	
	GC-SAP	Nil Nil	CAS N	11	ST-FIST BT Scher		Jil
-	utonomy	Nil			BT Star S ny Other	(spacify)	lil Iil
3.10 Revenue generated throu	ıgh consult	ancy	Nil				
3.11 No. of conferences	Lev	el	Internationa	1 National	State	University	College
organized by the Institution	Num		Nil	Nil	Nil	Nil	Nil
organized by the institution	Spon agenc	soring cies	Nil	Nil	Nil	Nil	Nil
3.12 No. of faculty served as	experts, ch	airpersons	s or resource	persons	03		
3.13 No. of collaborations	Ir	ternationa	al 03, 05	National	Nil	Any other	Nil
3.14 No. of linkages created of	during this	year	5 +8			_	
3.15 Total budget for research	h for currer	t year in l	akhs :				
From Funding agency R	Rs. 61,750	From M	lanagement	of Universit	y/College	Nil	
Total	s. 61, 750]					
3.16 No. of patents received	this year	Туре с	of Patent		Nui	mber	
		National	-	Applied Granted		Vil Vil	
		Internatio	mal	Applied		Vil	
		memail	mai	Granted	N	Vil	

Commercialised

Nil

Nil


Applied Granted

3.17 No. of research awards/ recognitions received by faculty and research fellows Of the institute in the year

Nil Nil Nil Nil Nil 3.18 No. of faculty from the Institution who are Ph. D. Guides and students registered under them 8 + 1 0 0 3.19 No. of Ph.D. awarded by faculty from the Institution Nil	Γ	Total	International	National	State	University	Dist	College
who are Ph. D. Guides and students registered under them 0 2 10 No. of Ph.D. awarded by faculty from the Institution		Nil	Nil	Nil	Nil	Nil	Nil	Nil
	who and	o are Pl student	n. D. Guides is registered und	der them	om the I	0	[Nil

JRF SRF **Project Fellows** Any other nil nil nil nil 3.21 No. of students Participated in NSS events: University level State level nil nil National level International level nil nil 3.22 No. of students participated in NCC events: University level State level nil nil National level International level nil nil 3.23 No. of Awards won in NSS: University level State level nil nil National level International level nil nil 3.24 No. of Awards won in NCC: University level State level nil nil National level International level nil nil

3.25 No. of Extension activities organized



3.26 Major Activities during the year in the sphere of extension activities and Institutional Social Responsibility

Blood Donation Camp, Lake Side Cleaning, Career orientation for school kids. Visit to NGO and Schools of specially abled students

Criterion – IV

	Existing		Newly	added(2013-14)	Total		
	No.	Value	No.	Value	No.	Value	
Text Books	12801 44,46,379=00		1573	7,66,436=00	14,374	52,12,815=00	
Digital Database	4	22,35,776=00	-	20,11,920=00	4	42,47,696=00	
Total							

4. Infrastructure and Learning Resources

4.1 Details of increase in infrastructure facilities:

Facilities	Existing	Newly created	Source of Fund	Total
Campus area	1543.93	NIL	University	1543.93
Class rooms	545.72	NIL	University	545.72
Laboratories	77.86	NIL	University	77.86
Seminar Halls	NIL	NIL	University	NIL
No. of important equipments purchased $(\geq 1-0 \text{ lakh})$ during the current year.	NIL	NIL	NA	NIL
Value of the equipment purchased during the year (Rs. in Lakhs)	NIL	2	University	0.6
Others	NIL	NIL	NA	NIL

4.2 Computerization of administration and library

Student information systems implemented for all student data, library has facility for access of Digital subscription.

4.3 Library services:

4.4 Technology up gradation (overall)

	Total Computers	Computer Labs	Internet	Browsing Centres	Computer Centres	Office	Depart- ments	Others
Existing	68 + 72	60 + 64	68+72	NA	60	4+4	02	19 + 02
Added	NIL	NIL	NIL	NIL	NIL	NIL	NIL	NIL
Total	68 + 72	60 + 64	68 + 72	NA	60	4 + 4	02	19 + 02


4.5 Computer, Internet access, training to teachers and students and any other programme for technology

upgradation (Networking, e-Governance etc.)

Computer training given to teaching staff

4.6 Amount spent on maintenance in lakhs:

- i) ICT
- ii) Campus Infrastructure and facilities
- iii) Equipments
- iv) Others



Total:

Rs. 7.65

Criterion – V 5. Student Support and Progression

5.1 Contribution of IQAC in enhancing awareness about Student Support Services

Feedback system introduced for courses, Complaint/Suggestion box introduced, Student Information System introduced for maintaining student records, Teacher Guardian allotted for every student.

5.2 Efforts made by the institution for tracking the progression

Regular internal audits, Management review meetings for discussing

5.3 (a) Total Nu	mber of students	UG	PG	Ph.	Others	
				D.		
		127	120 + 26	NIL	NIL	
(b) No. of students outside the state 20 + 88						
(c) No. of in	ternational students		3 + 5			
Men	No % 79+87 68+ 68	omen	No 37+41	% 31+32		

	Last Year						Т	his Yea	ır		
General	SC	ST	OBC	Physically Challenged	Total	General	SC	ST	OBC	Physically Challenged	Total

Demand ratio

5.4 Details of student support mechanism for coaching for competitive examinations (If any)

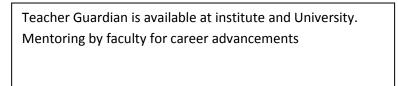
Dropout %

NA
No. of students beneficiaries
NA

5.5 No. of students qualified in these examinations

NET	NIL	SET/SLET	NIL	GATE	NIL	CAT	NIL
IAS/IPS etc	NIL	State PSC	NIL	UPSC	NIL	Others	NIL

5.6 Details of student counselling and career guidance




No. of students benefitted



5.7 Details of campus placement

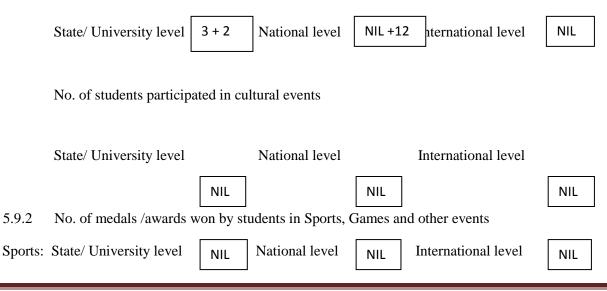
	On campus					
Number of Organizations Visited	Number of Students Participated	Number of Students Placed	Number of Students Placed			
15 + 03	100 + 58	50 + 50	13 + 03			

5.8 Details of gender sensitization programmes



5.9 Students Activities

5.9.1 No. of students participated in Sports, Games and other events



Cultural: State/ University level	NIL	National level	NIL	International level	NIL
-----------------------------------	-----	----------------	-----	---------------------	-----

5.10 Scholarships and Financial Support

	Number of students	Amount
Financial support from institution	62 + 45	41,21,112 + 5,92,100
Financial support from government	NIL	NIL
Financial support from other sources	NIL	NIL
Number of students who received International/ National recognitions	NIL	NIL

5.11 Student organised / initiatives

Fairs	: State/ University level	NIL 02	ational level	NIL 12	nternational level	NIL 01	
Exhibition	n: State/ University level	NIL	National level	NIL	International level	NIL	

02

5.12 No. of social initiatives undertaken by the students

5.13 Major grievances of students (if any) redressed: NIL

Criterion – VI

6. Governance, Leadership and Management

6.1 State the Vision and Mission of the institution

Quality Policy: "School of Management recognizes the students and their parents as its esteemed customers. The institute is committed to provide Quality Management education in order to enhance customer satisfaction and thereby meeting the expectations of the corporate world "

6.2 Does the Institution has a management Information System

Yes

- 6.3 Quality improvement strategies adopted by the institution for each of the following:
 - 6.3.1 Curriculum Development

Feedback from Alumni, Industry, Board of Studies and Employers.

6.3.2 Teaching and Learning

Online quizzes, skype guest talks, Industry-academia interface for practical knowledge

6.3.3 Examination and Evaluation

Regular quiz/test conducted

Plagiarism check using softwares for assignments / projects

6.3.4 Research and Development

Faculty sponsored for both national and internal national conferences/FDPs/Seminars/workshops.

6.3.5 Library, ICT and physical infrastructure / instrumentation

New online data bases added.

6.3.6 Human Resource Management

FDPs, outbound training programs, Personality Development workshops. Training for non- teaching in

6.3.7 Faculty and Staff recruitment

New method of selection designed and adopted

6.3.8

Guest talks by industry experts.

6.3.9 Admission of Students

Written test introduced for admission process.

6.4 Welfare schemes for

	Teaching		N	il
	Non-tead	ching	Ni	1
	Students		Re	estroom for girls provided.
6.5 Total corpus fund gener	rated			
6.6 Whether annual financia	al audit has been done			Yes 🖌 No

6.7 Whether Academic and Administrative Audit (AAA) has been done?

Audit Type	Ex	ternal	Inte	rnal
	Yes/No	Agency	Yes/No	Authority
Academic	Yes	Yes	Yes	Yes
Administrative	Yes	Yes	Yes	Yes

6.8 Does the University/ Autonomous College declares results within 30 days?

For UG Programmes	Yes 🗸 No
For PG Programmes	Yes 🖌 No

6.9 What efforts are made by the University/ Autonomous College for Examination Reforms?

- Online evaluation system
- Double valuation system

6.10 What efforts are made by the University to promote autonomy in the affiliated/constituent colleges?

NA

6.11 Activities and support from the Alumni Association

Alumni involved in admissions, admission process, curriculum revision and placements.

6.12 Activities and support from the Parent – Teacher Association

NA

6.13 Development programmes for support staff

Training in computer skills and English language.

6.14 Initiatives taken by the institution to make the campus eco-friendly

Usage of online forms to reduce paper usage.

Criterion – VII

7. Innovations and Best Practices

- 7.1 Innovations introduced during this academic year which have created a positive impact on the functioning of the institution. Give details.
 - Knowledge Centre created
 - Depository of various articles
- 7.2 Provide the Action Taken Report (ATR) based on the plan of action decided upon at the beginning of the year

Reduction of paper usage due to online learning management systems.

7.3 Give two Best Practices of the institution (please see the format in the NAAC Self-study Manuals)

Scheduled quality audits.

Social service forum established.

*Provide the details in annexure (annexure need to be numbered as i, ii,iii)

7.4 Contribution to environmental awareness / protection

Mock fire drill for all students and staff.

Reduction of paper usage by promoting online forms.

7.5 Whether environmental audit was conducted?

Yes	✓	No	
-----	---	----	--

7.6 Any other relevant information the institution wishes to add. (for example SWOT Analysis)

Strength

- Young faculty members
- Faculty members with doctoral qualifications
- Brand name of University
- Good industry contacts
- Infrastructure

Weakness

- No industry experience for our intake
- Placement due to location disadvantage
- Lack of diversity in student cohort

Opportunities

- Increasing demand for MBA graduates
- Possibilities of introducing new areas of specialisation
- International collaborations through Manipal University
- Increased student intake
- Build reputation through NBA and international accreditation

Challenges

- Intense competition due to increasing number of MBA colleges
- Reduced median salary for fresh MBAs
- Increased competition for public research funding
- Increasing student/parent expectations
- Inadequate availability of quality faculty members

8. Plans of institution for next year

International collaborations.

MBA-Healthcare Management.

Name; Mr. Raveendra Rao K

Name: Dr. Raveendranath Nayak

Signature of the Coordinator, IQAC

Signature of the Chairperson, IQAC



